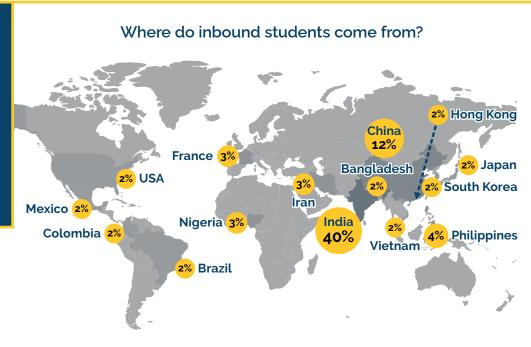
Canada's Performance and Potential in International Education International Students in Canada 2022

807,750 international students in Canada at all levels of study in **2022**¹

31%

increase in international students in Canada from

2021 to 2022.



At the end of 2022, Canada saw **43%** growth over the previous five years and nearly **170%** over the last decade.

Notable Growth in Top Sending Countries

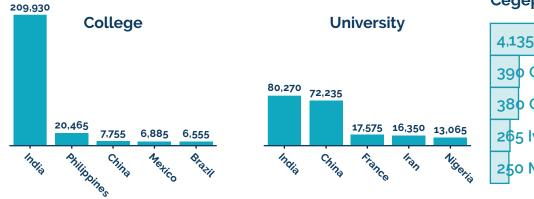
+112% Philippines (32,455) +73% Hong Kong (13,100) +60% Nigeria (21,660) +54% Colombia (12,440) +47% India (319,130)

Other Notable Growth Markets

- +269% Ukraine (7,150)
- +258% Nepal (7,745)
- +115% Peru (4,025)
- +94% Sri Lanka (5,205)
- +59% Cameroon (4,075)
- +44% Algeria (7,510)

Note: These figures represent year over year growth from 2021 to 2022.

International post-secondary students in Canada



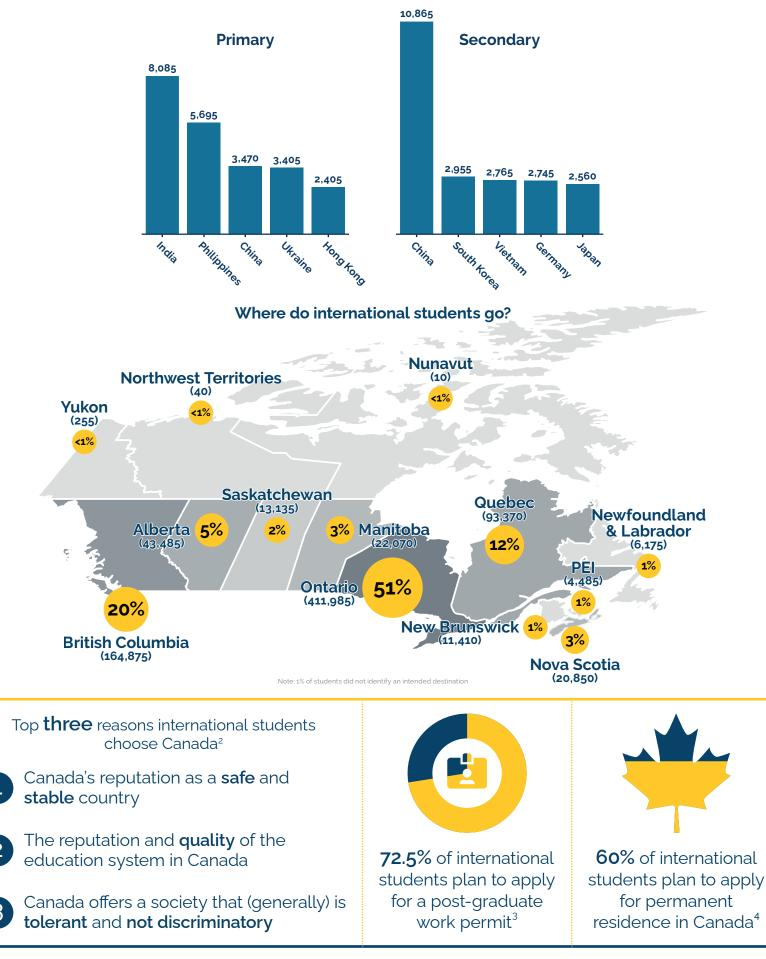
International students in Canada at Cégeps

	4,135 France
	390 Cameroon
	380 China
5	265 Ivory Coast
ria	250 Morocco



1 Unless otherwise specified, CBIE uses Immigration, Refugees and Citizenship Canada (IRCC) data

International students in Canada by country and K-12 level



2, 3, 4 CBIE International Student Survey, 2015

cbie-bcei.ca



Canadian Bureau for International Education